


ANNUAL REPORT

2023



SUMMER READING PROGRAM

279

Participants signed up for the program ages 0 - 13



This year's summer reading program theme was "Find Your Voice". It focused on how unique everyone and their story is.



SUMMER READING PROGRAM

This summer we had some repeat programs like Absolute Science and Duke Otherwise. We also welcomed new events like David Casas - Magician, Luther Juggling, and Trees Forever.



Over

1,700

participants in our in-person programs this summer!

47

in-person programs were presented in a 42 day time frame.

120

people were at our highest attended program of the summer: Reptile Open House

WEEKLY PROGRAMS

The programming we provide for local children during the summer is something people of all ages look forward to. However, regular weekly programs that we provide year round garner almost as much local love.

- Wednesday Story Time (Avg. attendance: 31)
- Friday Toddler Time (Avg. attendance: 36)
- Early Out Programs throughout the school year (Avg. attendance: 18)
- On-site Victory & Valor Story Time (Avg. attendance: 21)
- On- site Mid-Prairie Preschool Story Time (Avg. attendance: 54)



TEEN PROGRAMS

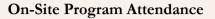
Regular monthly and bi-weekly programs for Teens and Young Adults are provided year round, and we offer Take & Make kits for those who are too busy to make it to the in-library programs.

- Monthly YA Programs
- Bi-weekly Anime & Manga Club
- Monthly Take & Make Kits
- Summer Reading Program (Participants: 22)



RIVERSIDE





- Story Times (6) total: 162
- Last Day Party: 48
- Avg. program attendance: 25











In February, Senior Village Board member Mary Beth Sammons asked KPL to revitalize and curate the Village's library.

With her help, the library has been transformed and is regularly restocked by library staff.



Before



ANNUAL STATISTICS

PAGE 6

Patrons

- 3,426 registered active cardholders
 - 1,342 Kalona residents
 - 236 Riverside residents
 - 912 rural Washington County residents
 - 936 Open Access patrons
- 299 new library cards issued (-12.5%)
 - 118 Kalona residents (-20.3%)
 - 42 Riverside residents (+31.5%)
 - 30 rural Washington County residents (-80.5%)
 - 109 Open Access patrons (-0.9%)

Library Use

- 30,748 visitors (+11.1%)
- 237 reference transactions (-17.1%)
 - 111 reference questions
 - 126 tech help questions
 - 44 hours spent answering reference questions
- 9,177 website visits (+1.2%)
- 5,588 wireless sessions (+60%)
- 31,704 library catalog searches
 - 2,277 unique users
- 2,054 library computer uses (+24.8%)
- 50,165 physical materials circulated (-1.2%)
- 10,734 digital materials circulated (-11.2%)
- 51 Velma Skola Program Room reservations
 687 visitors
- 91 Study Room reservations
 - 193 visitors

Interlibrary Loan

- 1,166 materials received from other Iowa libraries for our patrons (-0.8%)
- 447 KPL materials loaned to Iowa public libraries for their patrons (+5.9%)

Library Programming

- Children
 - 156 programs (-1.8%)
 - 2,830 attendees (-29.8%)
- Young Adult
 - 35 programs (+31 programs)
 - 413 attendees (+391 attendees)
- Adult
 - 74 programs (-30.8%)
 - 759 attendees (+10%)
- General Interest
 - 139 programs (+396%)
 - 2124 attendees (+208%)
- Total
 - 429 programs (+43.9%)
 - 6,634 attendees (+22.1%)

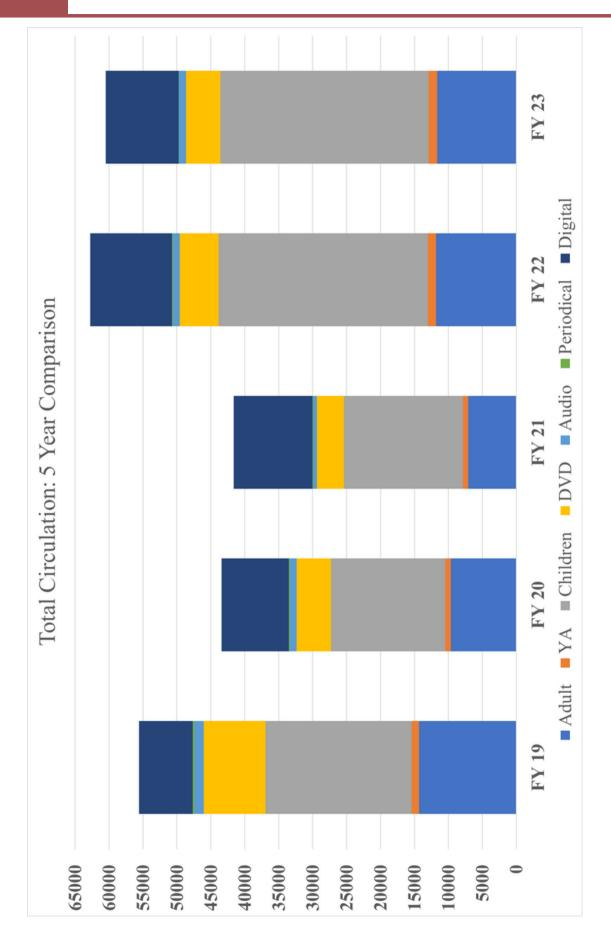
Passive Programming

- Scavenger hunts: 1,662 (+59.8%)
- Take and Make Kits: 72 (-42.4%)
- Uses of STEAM center: 1,564 (+248%)
- Reading log participants: 359 (-1.1%)
- Coloring sheets: 2,928 (+125%)

Offsite Programming

- Children
 - 23 programs
 - 419 attendees
- General Interest
 - 2 programs
 - 79 attendees
- Total
 - 25 programs
 - 498 attendees

Physical Circulation	 Books Adult: 11,662 Fiction: 9,545 (+0.2%) Nonfiction: 1,921 (-6.1%) Large Print: 196 (-16.9%) Young Adult: 1,235 Fiction: 945 (+1.7%) Nonfiction: 25 Graphic Novel: 265 (-3.3%) 	Media • DVD: 5,077 (-11.5%) • Adult: 2,732 • Children's: 2,345 • Audio: 1,043 (+6.7%) • Adult: 366 (-20.4%) • Children's: 677 (+29.7%)		
	 Children's: 30,673 Fiction: 23,697 (-2.1%) Nonfiction: 4,082 (-1.1%) Graphic Novel: 2,894 (+14.7%) 	Other Periodicals: 79 (-31.9%) Toys: 169 (+65.7%) Board Games: 106 		
Digital Circ.	 Circulations by material type eBook: 4,983 (-13%) Audiobook: 5,426 (-8.5%) Periodical: 324 (+24.7%) 	Circulations by audienceAdult: 8,602YA: 1,014Children's: 1,118		
Totals	Physical Material Circulation: 50,165 (-1.2%) Digital: 10,734 (-11.2%) Combined: 60,898 (-3.2%)			
Other Circ. Measures	Renewals : 18,392	Circulations by month • July: 4,924		
	In-Library Use: 4,756	 August: 4,575 September: 3,834 October: 3,757 November: 3,983 December: 3,626 January: 4,438 February: 3,640 March: 4,716 April: 3,488 May: 4,066 June: 5,118 		
	Circulations by patron residence • Kalona: 21,230 • Riverside: 2,727 • Rural Wash. Co.: 11,309 • Rural Jo. Co.: 6,737 • Open Access: 8,162			



Physical I Collection

Collection Management

Count by format

- Books: 26,768
- Audio: 1,417
- DVDs: 2,530
- Periodicals: 602
- Reference: 92
- Other: 128

Count by Collection

• Adult

- Fiction: 8,672
- Nonfiction: 3,302
- Biography: 766
- Large Print: 498
- Multilingual: 44 (new)
- Audiobooks: 699
- DVDs: 1,782
- Young Adult
 - Fiction: 881
 - Nonfiction: 87
 - Graphic Novel: 290

of Titles

- eBooks: 72,372
- Audiobooks: 22,674
- Periodicals: 5,079

Materials Added

- Print: 1,738 (+17.4%)
 - Adult: 734 (+28.1%)
 - Young Adult: 106 (+8.2%)
 - Children's: 898 (+11%)
- Audio: 27 (-27%)
 - Adult: 22 (-15.4%)
 - Juvenile: 5 (-55%)
- DVDs: 204 (+3%)
 - Adult: 137 (+25.7%)
 - Children's: 67 (-24.7%)
- Other: 341

Count by audience

- Adult: 15,982
- YA: 1,258
- Children: 13,475
- General: 822

• Children's

- Board Books: 318
- Picture Books: 4,146
- Early Readers: 1,009
- Chapter Books: 3,383
- Nonfiction: 2,365
- Biography: 363
- Graphic Novels: 562
- Multilingual: 82
- Audiobooks: 280
- DVDs: 748
- Other
 - CDs: 438
 - Games: 77 (new)
 - Toys: 74

of Copies

- eBooks: 101,997
- Audiobooks: 45,606

Materials Weeded

- Print: 1,005
 - Adult: 557
 - Young Adult: 69
 - Children's: 379
- Audio: 48
 - Adult: 47
 - Juvenile: 1
- Video: 11
 - Adult: 2
 - Children's: 9
- Other: 606

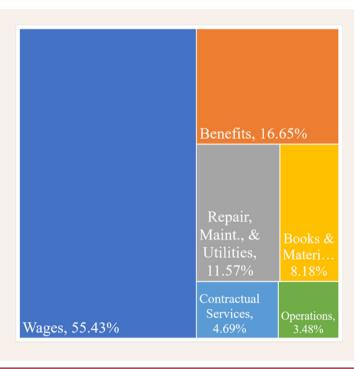
ANNUAL FINANCES

PAGE 10

F	7	1	
6	D	1	
2			
5	P		
E	2		
5	Þ		
-	h		

City of Kalona • General Fund • Trust & Agency • Levy Tax	\$46,388 (-2.8%)			
County Funds	\$64,923(+1.6%)		Trust & Age	ncy,
City of Riverside	\$24,453 (+10%)		16.32%	
State of Iowa	\$8,326 (+24.5%)			
Memorials & Gifts	\$3,804 (+34.2%)	City of Kalona, 36.00%	City of Ka Levy Tax, 10	
Fees	\$2,767(+24.4%)			State
Total	\$284,175 (-0.07%)			Income, 2.93%
		County Funds, 22.85%	City of Riverside, 8.60%	Gifts Fees

Wages	\$164,458 (+6.2%)
Benefits	\$46,388 (-2.9%)
Repair, Maint.,	
& Utilities	\$32,247 (+2.1%)
Books & Materials	\$22,802 (-10.1%)
Operations	\$9,685 (-30.3%)
Contractual Services	\$13,055 (+12.7%)
Total	\$278,635 (-2.0%)



BOARD OF TRUSTEES

Frank Slabaugh, President Kyle Askling, Vice-President Christina Grier, Secretary Shirlene Seale Donna Jones Jim Miller Karen Stalter

LIBRARY STAFF

Trevor Sherping, Director Olivia Kahler, Director of Youth Services Samantha McGuire, Circulation Librarian Deborah Vallejo, Services Assistant Xandree Campbell, Clerk Sheryl Graber, Clerk Angelina Kazakov, Clerk Caitlynn Peters, Clerk Len Rozmus, Custodian